
# Craft Brewing & Water: *Use, Reuse, and Sustainable Practices*













## **Key Statistics**

- 7,346 Craft Breweries in U.S.
  - Approaching 1,000 in CA alone.
- ~200 million bbls brewed
  - 6.2 billion gallons
- Average Water Use Ratio of 7:1\*




Annual Water Consumption of ~43.4 billion gallons in the USA.

<sup>\*</sup>Brewers Association Water and Wastewater: Treatment/Volume Reduction Manual

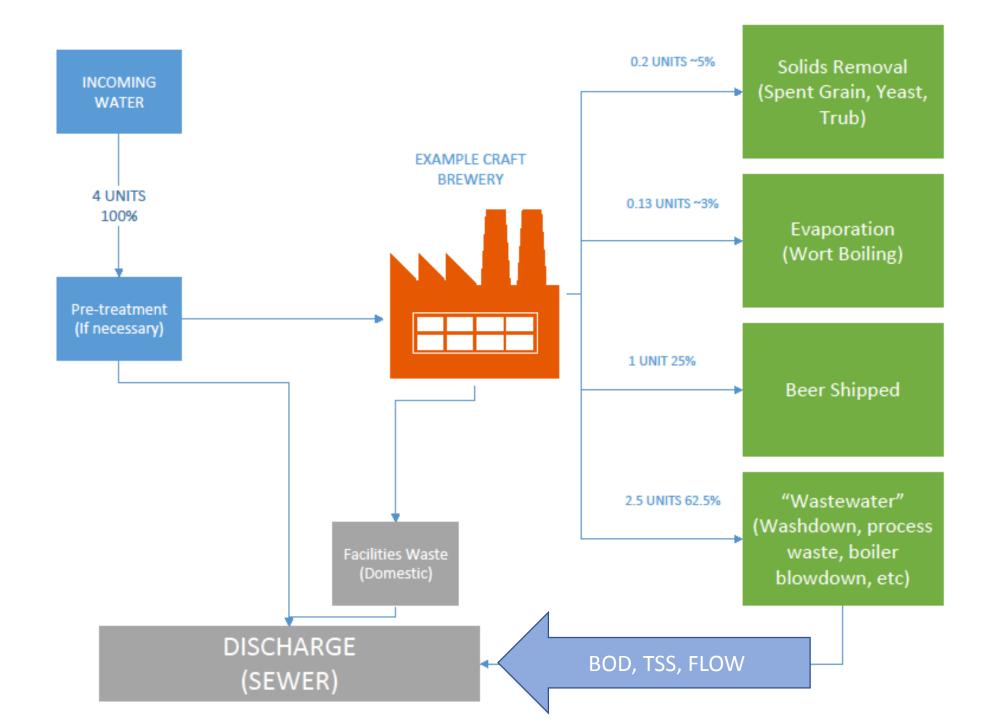
# Visualizing 43.4 Billion Gallons of Water

USS IOWA (BB-61 Battleship)

• Enough water to float 3,181 of these!






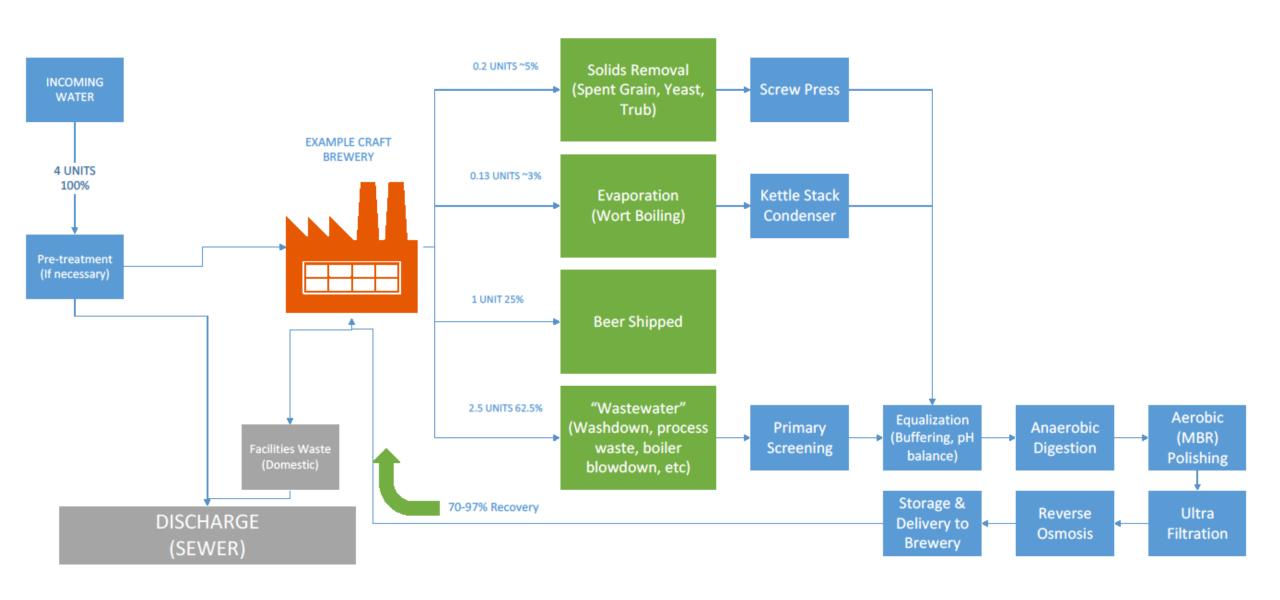


# Wastewater Reclamation; Recycling

# **Stepwise Process**

- 1. Sidestreaming. Waste that isn't worth processing (yeast, grain)
- 2. Solids Removal. Screen larger sized particles (>0.5mm)
- 3. Equalize, pH buffer, agitate wastewater in a large tank.
- 4. Anaerobic Treatment. Acidophiles & Methanogens.
- 5. Aerobic Polishing via Membrane BioReactor
- 6. Final Treatment. Ultrafiltration, R.O., Sanitization
- 7. Re-Use This Water in the Brewery.





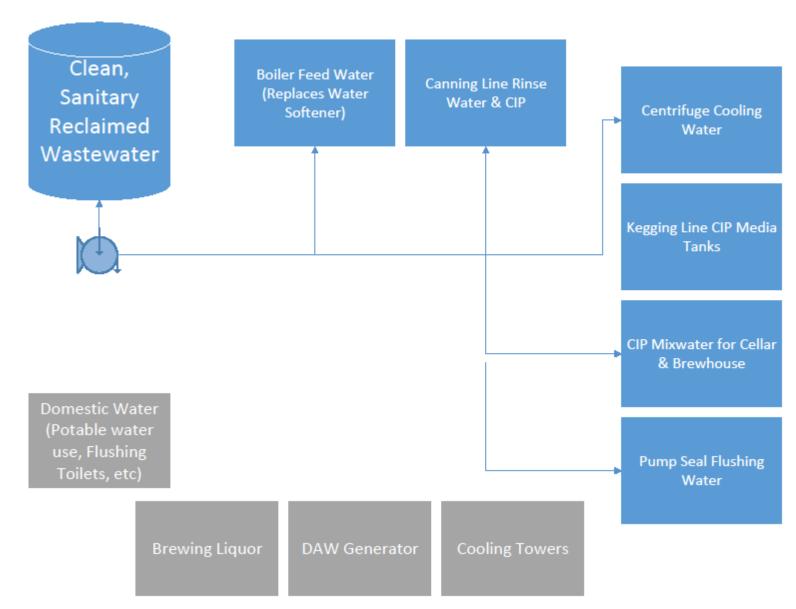
### 8. Find a way to use this reclaimed water in the brewery.

#### **Good Uses**

- Cleaning
- Cooling
- Steam Generation
- Mixwater

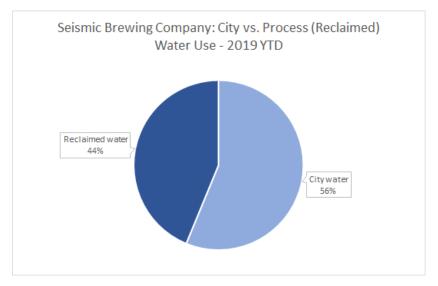
#### Not Allowed (Currently)

- Brewing Liquor
- Potable Use



# Summary

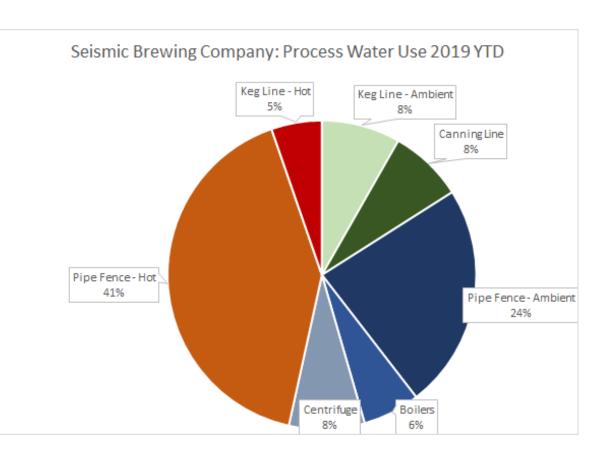
YTD - City vs Reclaimed Water Use			
Туре	Volume (gal)	Percent	
City water	100,218	56.2	
Reclaimed water	78,034	43.8	



YTD - City Water:Beer Packaged			
City Water	Beer Packaged	Ratio	
100,218	30,584	3.28	

### Reclaimed Water

YTD - Pie Chart Template - Process Water				
Location	Volume (gal)	Percent		
Keg Line - Ambient	6,431	8.2		
Canning Line	6,052	7.8		
Pipe Fence - Ambient	18,371	23.5		
Boilers	4,680	6.0		
Centrifuge	6,178	7.9		
Pipe Fence - Hot	32,187	41.2		
Keg Line - Hot	4,135	5.3		
Total	78,034	100.0		







# Thank you!

